

NSSE 2021 Topical Module Report Career & Workforce Preparation

University of New Hampshire at Manchester


This module represents a collaboration between NSSE and Strada Education Network to assess how the college experience prepares students for their future. Questions address institutional contributions to students' career plans, influences on their goals, confidence in work-related skills, career exploration in the curriculum, and use of career resources and services.

This page intentionally left blank.



Frequencies and Statistical Comparisons University of New Hampshire at Manchester

				·		istributio all 2021 mo		Statistical (all 2021	module
				UNH Manch	ester	ppts		Manchester	pp	ots
Item wording or description	Variable name	Values ^c	Response options	Count	%	Count	%	Mean	Mean	Effect size ^d
1. To what extent do the follow	wing apply to yo	ou?								
a. You have a clear idea of	CWP01a	0	Not at all	1	9	563	3			
your career plans		1	Very little	3	12	1,494	8			
		2	Some	3	16	4,389	25	2.6	2.8	17
		3	Quite a bit	7	35	5,942	33			
		4	Very much	6	28	5,507	31			
			Total	20	100	17,895	100			
b. Your experience at this	CWP01b	0	Not at all	2	12	967	6			
institution has helped clarify		1	Very little	2	8	2,065	12			
your career plans		2	Some	8	44	5,978	33	2.2	2.4	20
		3	Quite a bit	3	16	5,271	29			
		4	Very much	5	19	3,526	19			
			Total	20	100	17,807	100			
c. What you are learning at	CWP01c	0	Not at all	0	0	341	2			
this institution is relevant to		1	Very little	1	9	876	5			
your career plans		2	Some	3	17	4,119	23	3.1	2.9	.20
		3	Quite a bit	6	27	6,437	35			
		4	Very much	10	47	6,087	34			
			Total	20	100	17,860	100			
d. You know where to go with	CWP01d	0	Not at all	1	5	652	4			
questions about your career		1	Very little	2	7	1,601	9			
plans or further education		2	Some	4	25	4,368	24	2.7	2.7	02
		3	Quite a bit	6	37	5,645	31			
		4	Very much	7	26	5,579	31			
			Total	20	100	17,845	100			
e. You can describe the	CWP01e	0	Not at all	0	0	438	3			
knowledge, skills, and experiences that are		1	Very little	2	8	1,379	8			
necessary for your career		2	Some	5	28	4,924	28	2.8	2.7	.07
plans		3	Quite a bit	6	37	6,425	36			
		4	Very much	7	26	4,651	26			
			Total	20	100	17,817	100			
f. You have received	CWP01f	0	Not at all	0	0	1,282	8			
supportive feedback from faculty or other advisors		1	Very little	1	9	2,320	13			
about your career plans		2	Some	5	19	4,883	27	2.9	2.4 *	.42
		3	Quite a bit	7	41	5,168	28		A	
		4	Very much	7	31	4,176	23			
			Total	20	100	17,829	100			
2. To what extent have the foll	lowing influenc	ed your c	areer plans?							
a. Interest or passion for the	CWP02a	0	Not at all	0	0	220	1			
work		1	Very little	1	4	584	3			
		2	Some	3	12	2,897	17			
		3	Quite a bit	4	19	6,205	34	3.5	3.2	.33
		4	Very much	12	65	7,686	43			
		_	Not applicable	0	0	228	1			
			Total	20	100	17,820	100			




Frequencies and Statistical Comparisons University of New Hampshire at Manchester

				Frequen	cy D	istributio	ns ^a	Statistical (Compar	isons ^b
						all 2021 mo	dule	UNH	all 2021	module
				UNH Manch	ester	ppts		Manchester	pp	ts
Item wording or description	Variable	Values C	Response options	Count	%	Count	0/	Mean		Effect size ^d
b. Fit for your skills and	name CWP02b	0	Not at all	0	0	172	<u>%</u>	Weun	Mean	3126
abilities	C 111 020	1	Very little	0	0	509	3			
		2	Some	5	19	3,540	20			
		3	Quite a bit	11	65	7,120	40	3.0	3.1	10
		4	Very much	4	16	6,227	35	3.0	3.1	10
		•	Not applicable	0	0	235	1			
		_	Total	20	100	17,803	100			
c. Advice from family or	CWP02c	0	Not at all	0	0	1,086	7			
friends	C W1 02C	1	Very little	3	16	2,180	12			
		2	Some	5	23	5,040	29			
		3	Quite a bit	7	37	5,059	27	2.5	2.5	02
		4	Very much	3	12	4,102	22	2.5	2.5	.03
		7	Not applicable	2	12	346	2			
		_	Total	20	100	17,813	100			
d. Advice from a high school	CWP02d	0	Not at all	3	16	3,601	21			
teacher or counselor	C WF02u	1	Very little	1	4	3,334	18			
		2	Some	6	27	4,192	23			
		3		4	19			2.5		
		4	Quite a bit Very much	5	31	2,957 2,481	16 13	2.5	1.8 *	.50
		4	Not applicable	1	4	1,248	8		A	
		_	Total	20	100	17,813	100			
e. Interactions with a faculty	CWP02e	0	Not at all	1	9	2,565	16			
member or advisor	C W POZe	1	Very little	4	19	3,334	19			
		2	Some	6	21	5,116	28			
		3			25			2.2		
		4	Quite a bit Very much	4 3	19	3,534 2,423	19 13	2.3	1.9	.25
		4		2	7	827	5			
		_	Not applicable Total	20	100		100			
f. Co-curricular activities	CWP02f	0	Not at all	3	16	17,799 4,313	25			
(student organizations or	CWP021	1	Very little	5	23	2,821	15			
clubs, campus publications,		2	Some	1	5	3,266	18			
student government,		3	Ouite a bit		16			1.0		
fraternity or sorority,			•	3 2	14	2,293 1,643	12 9	1.8	1.6	.21
intercollegiate or intramural sports, etc.)		4	Very much							
,,		_	Not applicable	6 20	27 100	3,451	21 100			
Tutum-1:	CWD02-	0	Total			17,787				
g. Internship, co-op, field experience, student	CWP02g	0	Not at all	4	19	3,770	22			
teaching, or clinical		1	Very little	3	17	1,874	10			
placement		2	Some	0	0	2,624	14	1.4		
		3	Quite a bit	1	9	2,068	11	1.4	1.6	14
		4	Very much	2	8	1,707	10			
		_	Not applicable	10	46	5,729	33			
			Total	20	100	17,772	100			



Frequencies and Statistical Comparisons University of New Hampshire at Manchester

						Statistical (
				all 2021 mo	dule	UNH	all 2021	
		UNH Manche	ester	ppts		Manchester	pp [.]	ts
Variable Item wording or description name Values ^c . Fi	Response options	Count	%	Count	%	Mean	Mean	Effect size ^d
h. Work experience (on- or off- CWP02h 0 N	Not at all	3	16	3,169	18			
	Very little	6	33	2,129	12			
employment) 2 S	Some	3	11	3,504	19			
3 (Quite a bit	2	7	2,860	16	1.6	2.0	27
4 V	Very much	2	14	2,989	17			
_ 1	Not applicable	4	19	3,125	18			
ר	Total	20	100	17,776	100			
i. Career fairs, workshops, or CWP02i 0 N	Not at all	1	4	4,196	24			
	Very little	3	16	2,767	15			
career options 2 S	Some	7	37	3,569	20			
3 (Quite a bit	3	21	1,974	11	2.1	1.5 *	.46
4 V	Very much	1	5	1,281	7		A	
_ 1	Not applicable	5	18	3,969	23			
1	Total	20	100	17,756	100			
3 1 3 . 3	Not at all	2	12	2,146	12			
in the field 1 V	Very little	2	7	2,009	11			
2 5	Some	6	32	4,881	27			
3 (Quite a bit	5	24	4,372	25	2.4	2.3	.08
4 1	Very much	4	21	3,048	17			
_ 1	Not applicable	1	4	1,298	8			
ר	Total	20	100	17,754	100			
k. Potential salary or earnings CWP02k 0	Not at all	0	0	1,630	9			
1 1	Very little	2	12	1,974	11			
2 5	Some	4	19	4,815	27			
3 (Quite a bit	6	32	4,781	27	2.8	2.5	.32
4 \	Very much	6	29	3,850	22			
_ 1	Not applicable	2	7	734	4			
	Total	20	100	17,784	100			
3. How much confidence do you have in your ability to do	o the following?							
	Not at all	0	0	181	1			
habits (punctuality, working productively with others,	Very little	0	0	583	3			
time and workload	Some	5	30	3,033	17			
management, etc.) 3	Quite a bit	12	58	6,521	36	2.8	3.1	36
4 \	Very much	3	12	7,311	42			
1	Not applicable	0	0	118	1			
	Total	20	100	17,747	100			
0 1 1 1	Not at all	1	4	1,160	7			
notential career connections	Very little	4	19	2,894	16			
2 8	Some	7	37	5,705	32			
	Quite a bit	5	28	4,148	23	2.2	2.3	10
	Very much	2	8	3,215	18			
	Not applicable	1	4	609	4			
	Total	20	100	17,731	100			




Frequencies and Statistical Comparisons University of New Hampshire at Manchester

				Frequen	cy D	istributio		Statistical (
				LINII Manah	astar	all 2021 mo	dule	UNH Manchester	all 2021	
				UNH Manch	ester	ppts		Manchester	pp	
Item wording or description	Variable name	Values ^c	Response options	Count	%	Count	%	Mean	Mean	Effect size ^d
c. Communicate your	CWP03c	0	Not at all	0	0	426	2		Wicum	
knowledge, skills, and		1	Very little	3	21	1,354	8			
experiences to potential		2	Some	10	47	4,909	27			
employers		3	Quite a bit	4	19	6,066	34	2.2	2.8 *	53
		4	Very much	3	12	4,706	27		▼	.55
		_	Not applicable	0	0	259	2		· ·	
			Total	20	100	17,720	100			
d. Use career-specific	CWP03d	0	Not at all	0	0	533	3			
technology (devices,		1	Very little	1	9	1,439	8			
programs, or tools used by		2	Some	9	54	4,788	26			
those in the field)		3	Quite a bit	7	25	5,743	32	2.3	2.8	40
		4	Very much	2	8	4,836	29	_,_	2.0	
		_	Not applicable	1	4	379	2			
			Total	20	100	17,718	100			
e. Work effectively with	CWP03e	0	Not at all	0	0	184	1			
people of other backgrounds		1	Very little	0	0	365	2			
(economic, racial/ethnic,		2	Some	1	9	1,968	11			
political, religious, nationality, etc.)		3	Quite a bit	7	35	5,477	30	3.5	3.4	.13
nationality, etc.)		4	Very much	12	56	9,528	55	3.0	3.4	.13
		_	Not applicable	0	0	192	1			
			Total	20	100	17,714	100			
f. Address ethical issues you	CWP03f	0	Not at all	1	4	307	2			
might face in your career		1	Very little	2	14	717	4			
		2	Some	4	19	3,530	19			
		3	Quite a bit	5	28	6,109	34	2.7	3.1	34
		4	Very much	7	31	6,778	39		3.1	.51
		_	Not applicable	1	4	284	2			
			Total	20	100	17,725	100			
A (a			and the fallentia	-3						
 In your courses at this instit a. Analyzed a case, scenario, 	ution, about now CWP04a	v often n 1	Never	2	7	1,539	9			
or simulation of a real-life	C W1 04a	2	Sometimes	4	21	5,407	31			
situation		3	Often	8	34	6,401	36	3.0	2.7	22
		4	Very often	6	38	4,337	24	3.0	2.7	.32
		4	Total	20	100	17,684	100			
b. Researched a career	CWP04b	1	Never	7	30	4,583	26			
interest, a potential	CWF040	2	Sometimes							
employer, or the job market		3	Often	8 3	40 21	5,543 4,529	31 25	2.1	2.2	22
		3 4	Very often	2	8	4,529 3,017	25 17	2.1	2.3	23
		4	Total	20			100			
c. Learned about a career or	CWP04c	1	Never	8	100	17,672 4,061	24			
industry from practicing	C W PU4C	2	Sometimes	6	32	5,794	33			
professionals		3		1	52			2.2		~ ~
		3 4	Often Verweften	5	30	4,802 3,023	27	2.3	2.4	05
		4	Very often			3,023 17,680	17			
			Total	20	100	1 /,080	100			



Frequencies and Statistical Comparisons University of New Hampshire at Manchester

			Frequen	cy D	istributio all 2021 mo		Statistical (Compar	
			UNH Manch	ester	ppts		Manchester	рр	ts
	Variable								Effect
Item wording or description	name	Values ^c Response options	Count	%	Count	%	Mean	Mean	size ^d
5. Which of the following has	ve you done or do y	ou plan to do at this institution be	efore you grad	luate (whether in	person	or online)? ^j		
a. Take a career exploration,	CWP05a	Have not decided	4	19	4,719	27			
planning, or development		Do not plan to do	2	18	2,956	18			
course	(Means indicate the percentage who	Plan to do	10	47	7,881	44	16%	12%	.11
	responded "Done or	Done or in progress	4	16	2,096	12			
	in progress.")	Total	20	100	17,652	100			
b. Complete a career profile or	CWP05b	Have not decided	2	7	3,289	19			
self-assessment to identify		Do not plan to do	2	18	2,535	15			
occupations that match your	(Means indicate the percentage who	Plan to do	9	44	8,103	45	31%	21%	.24
strengths and interests	responded "Done or	Done or in progress	7	31	3,708	21			
	in progress.")	Total	20	100	17,635	100			
c. Attend a talk, panel	CWP05c	Have not decided	5	28	3,980	23			
discussion, or workshop		Do not plan to do	3	16	2,578	15			
about careers	(Means indicate the	Plan to do	11	51	8,602	48	5%	14%	31
	percentage who responded "Done or	Done or in progress	1	5	2,482	14		1170	.01
	in progress.")	Total	20	100	17,642	100			
d. Discuss your career interests	CWP05d	Have not decided	1	4	2,332	14			
with a faculty member		Do not plan to do	0	0	1,181	7			
	(Means indicate the	Plan to do	10	47	9,195	52	49%	27% *	.46
	percentage who responded "Done or	Done or in progress	9	49	4,929	27	4270	2770	.40
	in progress.")	Total	20	100	17,637	100			
e. Interview or shadow	CWP05e	Have not decided	4	30	2,825	17			
someone in a career that you		Do not plan to do	0	0	1,114	7			
are considering	(Means indicate the	Plan to do	14	62	11,559	64	8%	12%	11
	percentage who	Done or in progress	2	8	2,139	12	0 / 0	1270	11
	responded "Done or in progress.")	Total	20	100	17,637	100			
f. Participate in a major- or	CWP05f	Have not decided	10	46	4,485	26			
career-related co-curricular	C W1 051	Do not plan to do	0	0	2,027	13			
activity (student	(Means indicate the	Plan to do	10	54	8,773	49	0%	120/	72
organization, professional or	percentage who	Done or in progress	0	0	2,338	13	0 /0	13%	73
honor society, etc.)	responded "Done or in progress.")	Total	20	100	17,623	100			
g. Use resources and	CWP05g	Have not decided	5	18	3,946	23			
information (database or	CW103g	Do not plan to do	1	9	1,592	9			
other digital tools, videos,	(Means indicate the	<u>.</u>					220/	1.40/ *	46
guides, books, etc.) from	percentage who	Plan to do Done or in progress	8	40 33	9,591 2,478	54 14	33%	14% *	.46
career services	responded "Done or in progress.")	· -	20	100	17,607	100		_	
h. Meet with career services	CWP05h	Total Have not decided	4	25	3,810	22			
staff to explore your	CWFOSII			9					
interests and future plans	(Means indicate the	Do not plan to do	1		1,835	11 57	F 0/	10	
_	percentage who	Plan to do	14	62 5	10,144	57	5%	10%	19
	responded "Done or	Done or in progress	1		1,821	100			
Cat halm with	in progress.")	Total	20	100	17,610	100			
i. Get help with your résumé	CWP05i	Have not decided	2	7	2,154	13			
	(Means indicate the	Do not plan to do	1	9	1,400	9	210/		
	percentage who	Plan to do	13	63	10,932	61	21%	17%	.09
	responded "Done or	Done or in progress	4	21	3,152	17			
	in progress.")	Total	20	100	17,638	100			



Frequencies and Statistical Comparisons University of New Hampshire at Manchester

First-Year Students

				Frequency Distributions ^a				Statistical (Compar	isons ^b
						all 2021 mo	dule	UNH	all 2021	module
				UNH Manch	ester	ppts		Manchester	pp	ots
Item wording or description	Variable name	Values ^c	Response options	Count	%	Count	%	Mean	Mean	Effect size ^d
j. Participate in a mock or	CWP05j		Have not decided	4	14	4,007	23			
practice interview	04		Do not plan to do	1	9	2,214	14			
	(Means indicate the percentage who		Plan to do	14	72	9,697	54	5%	9%	18
	responded "Done or		Done or in progress	1	5	1,705	9			
	in progress.")		Total	20	100	17,623	100			
k. Participate in a career fair	CWP05k		Have not decided	6	32	4,413	25			
			Do not plan to do	2	12	2,485	15			
	(Means indicate the percentage who		Plan to do	10	46	8,995	50	10%	10%	.00
	responded "Done or		Done or in progress	2	10	1,744	10			
	in progress.")		Total	20	100	17,637	100			
l. Network with alumni or	CWP051		Have not decided	7	46	4,032	23			
professionals in a field			Do not plan to do	1	4	1,199	7			
related to your career interests	(Means indicate the percentage who		Plan to do	11	46	10,971	62	5%	8%	11
merests	responded "Done or		Done or in progress	1	5	1,358	8			
	in progress.")		Total	20	100	17,560	100			
6. If you are currently work	ring for pay, to what	extent i	is this work related to your	career plans?						
	CWP06	0	Not at all	4	25	3,494	20			
		1	Very little	3	16	1,663	9			
		2	Some	5	28	1,807	10			
		3	Quite a bit	0	0	1,062	6	1.2	1.6	24
		4	Very much	1	5	1,788	11			
		_	Not working for pay	7	26	7,738	44			
	-		Total	20	100	17,552	100			

7. Is there anything this institution could do better to help students develop their career plans or gain work-related skills? Please describe.

This final question asked students to respond in an open text box. Comments were recorded for 5 first-year students and 17 seniors. Responses are provided in your NSSE21 Student Comments Report and in a separate SPSS data file.

These open-ended responses appear exactly as respondents entered them and may not be suitable for distribution without prior review.



Frequencies and Statistical Comparisons University of New Hampshire at Manchester

				Frequen	cy D	istributio all 2021 mo		Statistical (Compari	
				UNH Manch	ester	ppts		Manchester	pp.	ts
Item wording or description	Variable name	Values ^c	Response options	Count	%	Count	%	Mean	Mean	Effect size ^d
1. To what extent do the follow	wing apply to yo	ou?								
a. You have a clear idea of	CWP01a	0	Not at all	3	5	591	3			
your career plans		1	Very little	6	10	1,356	6			
		2	Some	17	28	4,735	20	2.6	3.0 **	40
		3	Quite a bit	22	37	7,057	30		▼	
		4	Very much	12	20	9,249	42			
			Total	60	100	22,988	100			
b. Your experience at this	CWP01b	0	Not at all	3	5	1,260	6			
institution has helped clarify		1	Very little	8	15	2,095	9			
your career plans		2	Some	14	22	6,049	26	2.6	2.6	.00
		3	Quite a bit	16	27	6,964	30			
		4	Very much	19	31	6,489	29			
			Total	60	100	22,857	100			
c. What you are learning at	CWP01c	0	Not at all	1	2	345	2			
this institution is relevant to		1	Very little	5	9	839	4			
your career plans		2	Some	10	16	4,276	18	3.0	3.1	11
		3	Quite a bit	20	33	7,483	32			
		4	Very much	24	40	9,994	45			
			Total	60	100	22,937	100			
d. You know where to go with	CWP01d	0	Not at all	2	4	945	4			
questions about your career		1	Very little	4	7	1,899	8			
plans or further education		2	Some	11	18	5,158	22	2.9	2.8	.09
		3	Quite a bit	22	37	6,780	29			
		4	Very much	21	34	8,107	36			
			Total	60	100	22,889	100			
e. You can describe the	CWP01e	0	Not at all	2	4	404	2			
knowledge, skills, and		1	Very little	3	5	899	4			
experiences that are necessary for your career		2	Some	14	23	4,282	18	2.9	3.0	16
plans		3	Quite a bit	20	35	8,408	36			
•		4	Very much	20	33	8,895	40			
			Total	59	100	22,888	100			
f. You have received	CWP01f	0	Not at all	2	4	1,730	8			
supportive feedback from		1	Very little	8	15	2,580	11			
faculty or other advisors about your career plans		2	Some	13	22	5,312	23	2.7	2.6	.12
about your career plans		3	Quite a bit	16	26	6,225	26			
		4	Very much	20	33	7,015	31			
			Total	59	100	22,862	100			
2. To what extent have the fol	lowing influenc	ed vour c	areer plans?							
a. Interest or passion for the	CWP02a	0	Not at all	1	2	292	1			
work		1	Very little	1	1	591	3			
		2	Some	8	13	3,165	14			
		3	Quite a bit	18	30	7,596	33	3.3	3.2	.04
		4	Very much	30	49	11,027	48	3.0	3.2	.04
		_	Not applicable	2	4	203	1			
			Total	60	100	22,874	100			



Frequencies and Statistical Comparisons University of New Hampshire at Manchester

				Frequen	cy D	istributio		Statistical (
				110111040006		all 2021 mo	dule	UNH	all 2021	
				UNH Manch	ester	ppts		Manchester	pr	ots
Item wording or description	Variable name	Values ^c	Response options	Count	%	Count	%	Mean	Mean	Effect size ^d
b. Fit for your skills and	CWP02b	0	Not at all	1	2	203	1		Wicum	
abilities		1	Very little	2	3	478	2			
		2	Some	9	15	3,423	15			
		3	Quite a bit	23	39	8,699	38	3.1	3.2	10
		4	Very much	23	39	9,843	44			
		_	Not applicable	1	2	210	1			
			Total	59	100	22,856	100			
c. Advice from family or	CWP02c	0	Not at all	5	7	1,611	8			
friends		1	Very little	3	6	3,014	14			
		2	Some	17	28	6,736	29			
		3	Quite a bit	19	32	5,729	24	2.6	2.4	.15
		4	Very much	14	23	5,196	22			
		_	Not applicable	2	4	573	3			
			Total	60	100	22,859	100			
d. Advice from a high school	CWP02d	0	Not at all	18	30	7,019	32			
teacher or counselor		1	Very little	9	14	4,225	18			
		2	Some	12	20	3,929	16			
		3	Quite a bit	6	9	2,231	9	1.5	1.4	.04
		4	Very much	5	10	2,391	10			
		_	Not applicable	10	16	3,060	15			
			Total	60	100	22,855	100			
e. Interactions with a faculty	CWP02e	0	Not at all	8	13	3,045	15			
member or advisor		1	Very little	6	11	3,392	15			
		2	Some	14	24	6,353	27			
		3	Quite a bit	15	24	4,993	21	2.3	2.1	.19
		4	Very much	14	23	3,917	16			
		_	Not applicable	3	5	1,147	6			
			Total	60	100	22,847	100			
f. Co-curricular activities	CWP02f	0	Not at all	21	36	6,105	28			
(student organizations or clubs, campus publications,		1	Very little	6	9	3,128	13			
student government,		2	Some	8	14	3,686	15			
fraternity or sorority,		3	Quite a bit	4	7	2,654	10	1.2	1.5	23
intercollegiate or intramural		4	Very much	4	7	2,348	10			
sports, etc.)		_	Not applicable	17	27	4,911	24			
			Total	60	100	22,832	100			
g. Internship, co-op, field experience, student	CWP02g	0	Not at all	5	9	3,642	18			
teaching, or clinical		1	Very little	4	8	1,635	7			
placement		2	Some	13	21	3,307	14			
		3	Quite a bit	14	23	4,171	17	2.6	2.2	.24
		4	Very much	16	27	5,056	20			
		_	Not applicable	8	13	5,000	24			
			Total	60	100	22,811	100			



Frequencies and Statistical Comparisons University of New Hampshire at Manchester

				Frequen	cy D	istributio	ns ^a	Statistical (Compar	risons ^b
						all 2021 mo	dule	UNH		module
				UNH Manch	ester	ppts		Manchester	pp	ots
Item wording or description	Variable name	Values ^c	Response options	Count	%	Count	%	Mean	Mean	Effect size ^d
h. Work experience (on- or off-	CWP02h	0	Not at all	4	7	2,382	10			
campus job or prior		1	Very little	4	7	1,959	8			
employment)		2	Some	11	18	4,415	18			
		3	Quite a bit	15	24	5,227	23	2.8	2.6	.17
		4	Very much	20	33	6,837	31			
		_	Not applicable	6	11	1,984	9			
			Total	60	100	22,804	100			
i. Career fairs, workshops, or	CWP02i	0	Not at all	13	22	5,841	27			
course-based exploration of		1	Very little	10	17	3,593	15			
career options		2	Some	16	28	4,449	19			
		3	Quite a bit	4	6	2,576	10	1.5	1.5	.00
		4	Very much	4	7	2,065	9			
		_	Not applicable	12	21	4,281	20			
			Total	59	100	22,805	100			
j. Expected availability of jobs	CWP02j	0	Not at all	8	13	2,450	11			
in the field		1	Very little	7	12	2,303	10			
		2	Some	16	28	6,160	26			
		3	Quite a bit	16	28	5,735	25	2.2	2.4	16
		4	Very much	7	12	4,802	22			
		_	Not applicable	4	8	1,349	6			
			Total	58	100	22,799	100			
k. Potential salary or earnings	CWP02k	0	Not at all	4	7	2,088	9			
		1	Very little	11	18	2,619	11			
		2	Some	13	21	6,327	27			
		3	Quite a bit	19	33	5,810	26	2.4	2.4	06
		4	Very much	10	17	5,114	24			
		_	Not applicable	2	4	873	4			
			Total	59	100	22,831	100			
3. How much confidence do yo		ability to	•							
a. Demonstrate effective work	CWP03a	0	Not at all	1	2	153	1			
habits (punctuality, working productively with others,		1	Very little	2	3	392	2			
time and workload		2	Some	2	3	2,286	10			
management, etc.)		3	Quite a bit	20	33	6,775	29	3.4	3.4	.00
		4	Very much	33	56	13,028	58			
		_	Not applicable	1	2	147	1			
			Total	59	100	22,781	100			
b. Network with alumni or	CWP03b	0	Not at all	5	7	1,501	7			
professionals to make potential career connections		1	Very little	6	11	3,077	14			
r		2	Some	20	34	6,733	29			
		3	Quite a bit	13	22	5,284	23	2.4	2.4	01
		4	Very much	14	23	5,456	24			
		_	Not applicable	1	2	712	4			
			Total	59	100	22,763	100			



Frequencies and Statistical Comparisons University of New Hampshire at Manchester

No. Process					Frequen	cy D	istributio		Statistical (risons ^b module
Process					UNH Manch	ester		uuic			
Memonobing of escreption mame Works Response experience No. Communication Section Section Memonobis Memonobi		Variable									
Rowards Rowa	Item wording or description		Values ^c	· · · · · · · · · · · · · · · · · · ·			Count		Mean	Mean	size ^d
Complements to potential employers 2 Some 11 20 Complements to potential employers 3 Quite a bit 22 35 7,582 34 3,0 3,0 0,07		CWP03c	0	Not at all	2	3	317	1			
Part	_		1	Very little	3	5	984	4			
Not applicable 1			2	Some	11	20	4,732	20			
Not applicable Not applicable 1			3	Quite a bit	22	35	7,982	34	3.0	3.0	07
Total			4	Very much	20	35	8,494	38			
			_	Not applicable	1	2	241	1			
technology (devices, programs, or note sued by those in the field)				Total	59	100	22,750	100			
Programs, or tools used by those in the field)	d. Use career-specific	CWP03d	0	Not at all	4	7	362	2			
Some 15 25 36 36 37 30 -29	== '		1	Very little	3	5	1,066	5			
Some 1 1 2 3 4 7,648 33 39 39 39 39 39 39 3			2	Some	13	23	4,915	21			
Not applicable CWP03e Not applicable CWP03e Not at all people of other backgrounds (economic, racialleflunic, political, religious, nationality, etc.) Not applicable CWP03f Not at all people of other backgrounds (economic, racialleflunic, political, religious, nationality, etc.) Not applicable CWP03f Not at all political, religious, nationality, etc.) Not applicable CWP03f Not at all political, religious, nationality, etc.) Not applicable CWP03f Not at all political, religious, nationality, etc.) Not applicable CWP03f Not at all political, religious, nationality, etc.) Not applicable Not applicable Not applicable Not applicable Not applicable Not applicable Not at all political, religious, nationality, etc.) Not applicable Not at all political, religious, nationality, etc.) Not applicable Not at all political, religious, nationality, etc.) Not applicable Not at all political, religious, nationality, etc.) Not applicable Not at all political, religious, nationality, etc.) Not applicable Not at all political, religious, nationality, etc.) Not applicable Not at all political, religious, nationality, etc.) Not applicable Not at all political, religious, nationality, etc.) Not applicable Not at all political, religious, nationality, etc.) Not applicable Not at all political, religious, nationality, etc.) Not applicable Not at all political, religious, nationality, etc.) Not applicable Not at all political, religious, nationality, etc.) Not applicable Not at all political, religious, nationality, etc.) Not applicable Not at all political, religious, nationality, etc.) Not at all political, rel	those in the new)		3	Quite a bit	21	34	7,648	33	2.7	3.0	29
C. Work effectively with CWP03e 0 Not at all 0 0 0 153 1			4	Very much	16	27	8,458	39			
C. Work effectively with people of other backgrounds 1 Very little 2 4 305 1 1 1 1 1 1 1 1 1			_	Not applicable	2	4	316	1			
Popular of ther backgrounds (ceconomic, realize/thmic, political, religious, nationality, etc.) 2 Some 6 & 11 1,555 8 3,4 3,5 08				Total	59	100	22,765	100			
Commonic manialethmic	e. Work effectively with	CWP03e	0	Not at all	0	0	153	1			
Political, religious, nationality, etc.) 3 Quite a bit 16 26 6.61 28 3.4 3.5 08			1	Very little	2	4	305	1			
Mationality, etc.) 3 Quite abit 16 26 6,617 28 3.4 3.5 -0.8			2	Some	6	11	1,955	8			
A Very much 34 58 13,464 60			3	Quite a bit	16	26	6,617	28	3.4	3.5	- 08
Total S9 100 22,725 100	nationality, etc.)		4	Very much	34	58	13,464	60		5.5	.00
Total S9 100 22,725 100			_	Not applicable	1	2	231	1			
CWP03f 0 Not at all 1 2 246 1 1 1 1 1 1 1 1 1					59	100	22,725	100			
Nevrose at this institution, about how often have you done the following: A. Analyzed a case, scenario, or simulation of a real-life situation Yery often 1 Never 11 19 3.934 19 B. Researched a career CWP04b 1 Never 11 19 3.934 19 Interest, a potential employer, or the job market 2 Sometimes 3 Often 10 2 2 3 3 3 C. Learned about a career or CWP04c 1 Never 1 19 3.934 19 Interest, a potential employer, or the job market 2 Sometimes 19 32 6,748 30 C. Learned about a career or CWP04c 1 Never 6 10 2,093 14 Interest, a potential employer, or the job market 3 Often 17 28 5,834 25 Interest, a potential employer, or the job market 3 Often 17 28 5,834 25 Interest, a potential employer, or the job market 3 Often 17 28 5,834 25 Interest, a potential employer, or the job market 3 Often 17 28 5,834 25 Interest, a potential employer, or the job market 3 Often 12 21 6,179 26 2.6 2.6 2.6 01 Interest, a potential employer, or the job market 3 Often 12 21 6,179 26 2.6 2.6 01 Interest, a potential employer, or the job market 3 Often 12 21 6,179 26 2.6 2.6 01 Interest, a potential employer, or the job market 3 Often 17 28 5,834 25 01 Interest, a potential employer, or the job market 3 Often 17 28 5,834 25 01 Interest, a potential employer, or the job market 3 Often 17 28 5,834 25 01 Interest, a potential employer, or the job market 3 Often 17 28 5,834 25 01 Interest, a potential employer, or the job market 3 Often 17 28 5,834 25 01 Interest, a potential employer, or the job market 3 Often 17 28 5,834 25 01 Interest, a potential employer, or the job market 3 Often 3	f. Address ethical issues you	CWP03f	0	Not at all	1	2	246	1			
2 Some			1	Very little	1	1	587	3			
A Very much 31 53 10,338 47			2	Some	11	19	3,561	15			
A Very much 31 53 10,338 47			3	Ouite a bit	14	22	7,729	33	3.2	3.2	04
A. In your courses at this institution, about how often have you done the following: a. Analyzed a case, scenario, or simulation of a real-life situation 3 Often 16 27 8,047 35 35 3.2 3.1 3.1 b. Researched a career CWP04b 1 Never 11 19 3,934 19 interest, a potential 2 Sometimes 19 32 6,748 30 employer, or the job market 3 Often 12 21 6,179 26 4 Very often 17 28 5,834 25 Total 59 100 22,695 100 c. Learned about a career or CWP04c 1 Never 6 10 2,903 14 industry from practicing 2 Sometimes 18 31 6,864 30 professionals 3 Often 17 29 6,768 29 2.8 2.7 3.1 4 Very often 17 29 6,768 29 2.8 2.7 3.1 2			4	7	31	53	10,338	47	0.2	3.2	.0-1
## Total 59 100 22,743 100 ## A. In your courses at this institution, about how often have you done the following? a. Analyzed a case, scenario, or simulation of a real-life 2 Sometimes 10 17 4,531 20			_	-	1	2		1			
A. In your courses at this institution, about how often have you done the following? a. Analyzed a case, scenario, or simulation of a real-life situation 3 Often 4 Very often Total 59 100 22,719 100 b. Researched a career CWP04b 1 Never interest, a potential employer, or the job market 3 Often 4 Very often 3 Often 11 19 3,934 19 interest, a potential employer, or the job market C. Learned about a career or CWP04c 1 Never 11 17 28 5,834 25 Total 59 100 22,695 100 2.6 2.601 C. Learned about a career or CWP04c 1 Never industry from practicing 2 Sometimes 3 Often 17 29 6,768 29 2.8 2.7 .11 4 Very often 18 30 6,152 26											
a. Analyzed a case, scenario, or simulation of a real-life situation Situation B. Researched a career or industry from practicing professionals CWP04e CWP04c CWP											
or simulation of a real-life situation 2 Sometimes 10 17 4,531 20 3 Often 16 27 8,047 35 4 Very often 30 50 9,416 41 Total 59 100 22,719 100 b. Researched a career 11 19 3,934 19 11 19 3,934 19 11 19 3,934 19 11 19 3,934 19 11 19 3,934 19 11 19 3,934 19 11 19 3,934 19 11 19 3,934 19 11 19 3,934 19 11 19 3,934 19 11 19 3,934 19 11 19 3,934 19 11 19 3,934 19 11 19 3,934 19 11 19 3,934 19 12 21 6,179 26 4 Very often 17 28 5,834 25 Total 59 100 22,695 100 c. Learned about a career or CWP04c 1 Never 18 31 6,864 30 18 31 6,864 30 19 10 2,903 14 19 10 2,003 14 19 10 2,003 14 10 2,003 14 10 2,003 14 10 2,003 14 11 19 19 19 100 11 19 19 100 11 19 100 11 19 100 11 19 100 11 19 100 11 19 100 11 19 100 11 19 100 11 19 100 11 19 100 11 19 100 11 19 100 11 19 100 11 19 100 11 19 100 11 19 100 11 19 100 11 19 100 11 19 100 11 19 100 11 19 100 11 19 100 11 19 100 11 19 100 11 19 100 11 19 100 11 19 100 11 19 100 11 19 100 11 19 100 11 19 100 11 19 100 11 19 100 11 19 100 11 19 100 11 19 100 11 19 100 11 19 100 11 19 100 11 19 100 11 19 100 11 19 100 11 19 100 11 19 100 11 19 100 11 19 100 11 19 100 11 19 100 11 19 100 11 19 100 11 19 100 11 19 100 11 19 100 11 19 100 11 19 100 11 19 100 11 19 100 11 19 100 11 19 100 11 19 100 11 19 100 11 19 100 11 19 100 11 19 100 11 100 11 19 100 11 19 100 11 19 100 11 19 100 11 19 100 11 19 100 11 19 100 11 19 100 11 19 100 11 19 100 11 19 100 11 19 100 11 19 100 11 19 100 11 19 100 11 19 100 11 19 100 11 19 100 11 19 100 11 19 100 11 19 100 11 19 100 11 19 100 11 19 100 11 19 100 11 100 11 19 100 11 19 100 11 19 100 11 19 100 11 19 100 11 19 100 11 19 100 11 19 100 11 19 100 11 19 100 11 19 100 11 19 100 11 100 11 19 100 11 19 100 11 19 100 11 19 100 11 19 100 11 19 100 11 19 100 11 19 100 11 19 100 11 19 100 11 19 100 11 19 100 11 19 100 11 19 100 11 19 100 11 19 100 11 19 100 11 19 100 11 19 100 11 19 100 11 19 100 11 19 100 11 19 100 11 19 100 11 19 100 11 19 100 11 19 100 11 19 100 11 19 100 11 19 100 11 19 100 11 19 100 11 19 100 11 19 100 11 19 100 11 19 100 11 19 100 11 19 100 11						_	50.5	2			
Situation 2 Sometimes 10 17 4,351 20 3 Often 16 27 8,047 35 3.2 3.1 .10 4 Very often 30 50 9,416 41 Total 59 100 22,719 100 b. Researched a career CWP04b 1 Never 11 19 3,934 19 interest, a potential employer, or the job market 3 Often 12 21 6,179 26 4 Very often 17 28 5,834 25 Total 59 100 22,695 100 c. Learned about a career or CWP04c 1 Never 6 10 2,903 14 industry from practicing professionals 3 Often 17 29 6,768 29 2.8 2.7 .11 4 Very often 18 30 6,152 26		CWP04a									
A Very often 30 50 9,416 41 Total 59 100 22,719 100									2.0		
Description Total							,		3.2	3.1	.10
b. Researched a career CWP04b 1 Never 11 19 3,934 19 interest, a potential 2 Sometimes 19 32 6,748 30 3 Often 12 21 6,179 26 4 Very often 17 28 5,834 25 Total 59 100 22,695 100 c. Learned about a career or CWP04c 1 Never 6 10 2,903 14 industry from practicing professionals 2 Sometimes 18 31 6,864 30 professionals 3 Often 17 29 6,768 29 2.8 2.7 .11			4	•			,				
interest, a potential employer, or the job market 2 Sometimes 3 Often 12 21 6,179 26 4 Very often 17 28 5,834 25 Total 59 100 22,695 100 c. Learned about a career or CWP04c 1 Never industry from practicing professionals 3 Often 17 29 6,768 29 2.601 2.601 2.7 .11											
employer, or the job market 3 Often 4 Very often Total 59 100 22,695 100 c. Learned about a career or CWP04c 1 Never industry from practicing professionals 3 Often 17 29 6,768 29 2.601 2.601 2.601 2.7 .11 2.8 5,834 25 Total 59 100 22,695 100 2.8 2.8 2.7 .11		CWP04b									
C. Learned about a career or CWP04c 1 Never 6 10 2,903 14 industry from practicing professionals 2 Sometimes 18 31 6,864 30 Professionals 3 Often 17 29 6,768 29 2.8 2.7 .11											
Total 59 100 22,695 100 c. Learned about a career or industry from practicing professionals 2 Sometimes 18 31 6,864 30 professionals 3 Often 17 29 6,768 29 2.8 2.7 .11 4 Very often 18 30 6,152 26	r . y . ,								2.6	2.6	01
c. Learned about a career or industry from practicing professionals CWP04c 1 Never 6 10 2,903 14 18 31 6,864 30 3 Often 17 29 6,768 29 2.8 2.7 .11 4 Very often 18 30 6,152 26			4	•							
industry from practicing 2 Sometimes 18 31 6,864 30 professionals 3 Often 17 29 6,768 29 2.8 2.7 .11 4 Very often 18 30 6,152 26											
professionals 3 Often 17 29 6,768 29 2.8 2.7 .11 4 Very often 18 30 6,152 26		CWP04c									
3 Often 17 29 6,768 29 2.8 2.7 .11 4 Very often 18 30 6,152 26											
	professionals		3	Often				29	2.8	2.7	.11
Total 59 100 22,687 100			4	Very often	18	30		26			
				Total	59	100	22,687	100			



Frequencies and Statistical Comparisons University of New Hampshire at Manchester

			Frequen	cy D	istributio	ns ^a	Statistical (Compari	sons ^b
					all 2021 mo	dule	UNH	all 2021 r	
			UNH Manche	ester	ppts		Manchester	ppt	S
	Variable								Effect
Item wording or description		C Response options	Count	%	Count	%	Mean :	Mean	size ^d
. Which of the following ha	ve you done or do you pla	in to do at this institution be	fore you grad	uate	whether in p	erson (or online)? ^J		
a. Take a career exploration,	CWP05a	Have not decided	7	13	3,024	14			
planning, or development course	(Means indicate the	Do not plan to do	26	42	10,454	47			
course	percentage who	Plan to do	5	8	3,614	16	37%	24% *	.28
	responded "Done or	Done or in progress	21	37	5,547	23		Δ	
	in progress.")	Total	59	100	22,639	100			
b. Complete a career profile or	CWP05b	Have not decided	8	13	2,605	12			
self-assessment to identify occupations that match your	(Means indicate the	Do not plan to do	22	37	8,106	37			
strengths and interests	percentage who	Plan to do	5	8	4,620	21	42%	31%	.22
	responded "Done or	Done or in progress	24	42	7,278	30			
	in progress.")	Total	59	100	22,609	100			
c. Attend a talk, panel	CWP05c	Have not decided	3	6	2,929	14			
discussion, or workshop	(Magne indicate the	Do not plan to do	24	39	8,252	38			
about careers	(Means indicate the percentage who	Plan to do	10	16	4,572	20	39%	30%	.19
	responded "Done or	Done or in progress	22	39	6,885	28			
	in progress.")	Total	59	100	22,638	100			
d. Discuss your career interests	CWP05d	Have not decided	2	4	2,195	10			
with a faculty member		Do not plan to do	12	21	5,041	25			
	(Means indicate the percentage who	Plan to do	9	15	5,193	23	61%	43% **	.35
	responded "Done or	Done or in progress	36	61	10,185	42		A	
	in progress.")	Total	59	100	22,614	100			
e. Interview or shadow	CWP05e	Have not decided	5	10	2,809	13			
someone in a career that you		Do not plan to do	16	29	6,127	29			
are considering	(Means indicate the percentage who	Plan to do	13	21	5,935	26	40%	32%	.16
	responded "Done or	Done or in progress	25	40	7,745	31			
	in progress.")	Total	59	100	22,616	100			
f. Participate in a major- or	CWP05f	Have not decided	9	17	3,133	14			
career-related co-curricular		Do not plan to do	30	50	8,708	41			
activity (student	(Means indicate the	Plan to do	5	8	3,487	15	25%	31%	14
organization, professional or honor society, etc.)	percentage who responded "Done or	Done or in progress	15	25	7,250	29			
nonor society, etc.,	in progress.")	Total	59	100	22,578	100			
g. Use resources and	CWP05g	Have not decided	7	14	2,921	13			
information (database or		Do not plan to do	17	29	6,551	30			
other digital tools, videos,	(Means indicate the	Plan to do	16	26	5,842	27	32%	31%	.01
guides, books, etc.) from career services	percentage who responded "Done or	Done or in progress	19	32	7,244	30			
eareer services	in progress.")	Total	59	100	22,558	100			
h. Meet with career services	CWP05h	Have not decided	10	19	3,393	16			
staff to explore your		Do not plan to do	17	30	8,519	39			
interests and future plans	(Means indicate the	Plan to do	14	22	5,297	24	30%	23%	.16
	percentage who responded "Done or	Done or in progress	16	30	5,361	22	20,0	2570	.10
	in progress.")	Total	57	100	22,570	100			
i. Get help with your résumé	CWP05i	Have not decided	7	12	1,803	8			
. ,		Do not plan to do	9	17	4,898	24			
	(Means indicate the	Plan to do	10	15	6,101	28	56%	42% *	.27
	percentage who responded "Done or	Done or in progress	32	56	9,802	40	2070	42 %	.21
	in progress.")	Total	58	100	22,604	100		4	



Frequencies and Statistical Comparisons University of New Hampshire at Manchester

Seniors

				Frequen	cy D	istributio	ns ^a	Statistical (Compar	isons ^b
						all 2021 mo	dule	UNH	all 2021	module
				UNH Manch	ester	ppts		Manchester	рр	ts
Item wording or description	Variable name	Values ^c	Response options	Count	%	Count	%	Mean	Mean	Effect size ^d
j. Participate in a mock or	CWP05j		Have not decided	7	13	2,876	13			
practice interview			Do not plan to do	19	33	7,854	37			
	(Means indicate the percentage who		Plan to do	14	22	5,550	25	32%	27%	.11
	responded "Done or		Done or in progress	19	32	6,301	25			
	in progress.")		Total	59	100	22,581	100			
k. Participate in a career fair	CWP05k		Have not decided	11	18	3,075	14			
			Do not plan to do	14	24	7,775	36			
	(Means indicate the percentage who		Plan to do	14	25	4,880	22	33%	30%	.06
	responded "Done or		Done or in progress	20	33	6,851	28			
	in progress.")		Total	59	100	22,581	100			
1. Network with alumni or	CWP051		Have not decided	10	18	3,620	16			
professionals in a field			Do not plan to do	9	16	4,999	23			
related to your career interests	(Means indicate the percentage who		Plan to do	15	25	7,851	36	41%	26% *	.32
merests	responded "Done or		Done or in progress	24	41	6,042	25			
	in progress.")		Total	58	100	22,512	100			
6. If you are currently work	ing for pay, to what	extent i	s this work related to your	career plans?						
,,	CWP06	0	Not at all	14	25	3,571	15			
		1	Very little	5	8	2,068	9			
		2	Some	13	20	3,210	14			
		3	Quite a bit	4	7	2,532	11	1.9	2.2	23
		4	Very much	12	21	5,591	28			
		_	Not working for pay	11	19	5,569	24			
			Total	59	100	22,541	100			

7. Is there anything this institution could do better to help students develop their career plans or gain work-related skills? Please describe.

This final question asked students to respond in an open text box. Comments were recorded for 5 first-year students and 17 seniors. Responses are provided in your NSSE21 Student Comments Report and in a separate SPSS data file.

These open-ended responses appear exactly as respondents entered them and may not be suitable for distribution without prior review.



Detailed Statistics^e University of New Hampshire at Manchester

				Standard						Effect
	N	N Mean		Standard error ^f		deviation ^g		DF ^h	Sig.	size ^d
Variable			all 2021 module		all 2021 module		all 2021 module	Comparisons with:		
name	UNH Manchester	UNH Manchester	ppts	UNH Manchester	ppts	UNH Manchester	ppts		. module ppt	
CWP01a	20	2.62	2.79	.284	.006	1.28	1.07	30,233	.452	17
CWP01b	20	2.21	2.43	.275	.006	1.24	1.11	30,093	.364	20
CWP01c	20	3.13	2.93	.225	.006	1.02	0.99	30,149	.364	.20
CWP01d	20	2.73	2.75	.245	.006	1.11	1.11	30,132	.936	02
CWP01e	20	2.81	2.74	.210	.006	0.94	1.01	30,085	.761	.07
CWP01f	20	2.95	2.45	.210	.007	0.95	1.20	19	.028	.42
CWP02a	20	3.46	3.15	.191	.005	0.86	0.91	29,656	.134	.33
CWP02b	20	2.96	3.06	.134	.005	0.60	0.87	19	.507	10
CWP02c	18	2.51	2.47	.230	.007	0.97	1.17	29,447	.893	.03
CWP02d	20	2.48	1.80	.324	.008	1.44	1.35	27,808	.028	.50
CWP02e	19	2.27	1.95	.298	.007	1.29	1.27	28,572	.269	.25
CWP02f	15	1.84	1.56	.390	.009	1.51	1.36	23,896	.416	.21
CWP02g	11	1.44	1.64	.473	.010	1.57	1.44	20,153	.638	14
CWP02h	16	1.62	2.01	.345	.009	1.39	1.43	24,584	.270	27
CWP02i	17	2.10	1.49	.233	.009	0.95	1.31	16	.020	.46
CWP02j	20	2.35	2.25	.291	.008	1.29	1.26	27,747	.723	.08
CWP02k	19	2.84	2.45	.240	.007	1.04	1.22	28,755	.167	.32
CWP03a	20	2.82	3.14	.141	.005	0.64	0.90	29,725	.108	36
CWP03b	20	2.19	2.31	.227	.007	1.00	1.16	28,877	.650	10
CWP03c	20	2.22	2.76	.208	.006	0.94	1.02	29,438	.017	53
CWP03d	20	2.34	2.76	.177	.006	0.78	1.05	29,236	.079	40
CWP03e	20	3.47	3.36	.148	.005	0.67	0.85	29,514	.568	.13
CWP03f	20	2.73	3.06	.270	.006	1.20	0.96	29,389	.133	34
CWP04a	20	3.03	2.74	.213	.005	0.96	0.92	29,842	.149	.32
CWP04b	20	2.08	2.32	.209	.006	0.94	1.04	29,808	.293	23
CWP04c	20	2.30	2.36	.277	.006	1.25	1.02	29,830	.819	05
CWP05a ^k	20	16%	12%	.083	.002				.597	.11
CWP05b ^k	20	31%	21%	.106	.002				.239	.24
CWP05c ^k	20	5%	14%	.049	.002				.255	31
CWP05d ^k	20	49%	27%	.114	.003				.025	.46
CWP05u ^k	20	8%	12%	.063	.002				.639	11
CWP056 ^k	20	0%	13%	.000	.002				.039	
										73
CWP05g ^k	20	33%	14%	.107	.002				.013	.46
CWP05h ^k	20	5%	10%	.049	.002				.449	19
CWP05i ^k	18	21%	17%	.092	.002				.681	.09
CWP05j ^k	20	5%	9%	.049	.002				.482	18
CWP05k ^k	19	10%	10%	.068	.002				.991	.00
CWP051 ^k	15	5%	8%	.049	.002				.641	11
CWP06	15	1.25	1.62	.300	.012	1.16	1.52	14	.241	24



Detailed Statistics^e University of New Hampshire at Manchester

N		Mean		Standard error ^f		Standard deviation ^g		DF ^h	Sig. ⁱ	Effect size ^d
Variable			all 2021 module		all 2021 module		all 2021 module	-	arisons with:	
name	UNH Manchester	UNH Manchester	ppts	UNH Manchester	ppts	UNH Manchester	ppts		module ppts	
CWP01a	59	2.56	2.98	.141	.005	1.08	1.05	47,950	.002	40
CWP01b	59	2.63	2.64	.159	.005	1.22	1.16	47,653	.970	.00
CWP01c	59	3.00	3.10	.138	.004	1.06	0.96	47,821	.416	11
CWP01d	59	2.90	2.80	.140	.005	1.07	1.14	47,745	.501	.09
CWP01e	58	2.89	3.04	.138	.004	1.05	0.96	47,739	.222	16
CWP01f	58	2.71	2.56	.156	.006	1.19	1.26	47,685	.373	.12
CWP02a	57	3.27	3.23	.123	.004	0.93	0.90	47,252	.736	.04
CWP02b	57	3.11	3.20	.124	.004	0.94	0.85	47,199	.438	10
CWP02c	57	2.59	2.41	.153	.006	1.15	1.20	46,435	.253	.15
CWP02d	49	1.45	1.40	.198	.007	1.39	1.38	41,189	.770	.04
CWP02e	56	2.34	2.10	.180	.006	1.35	1.29	45,190	.160	.19
CWP02f	43	1.18	1.51	.213	.007	1.40	1.42	37,387	.130	23
CWP02g	51	2.58	2.22	.181	.008	1.30	1.50	50	.054	.24
CWP02h	52	2.78	2.55	.174	.006	1.26	1.35	43,161	.224	.17
CWP02i	46	1.51	1.51	.184	.007	1.24	1.35	38,736	.999	.00
CWP02j	53	2.16	2.37	.170	.006	1.23	1.27	44,766	.249	16
CWP02k	56	2.36	2.43	.159	.006	1.18	1.23	45,779	.670	06
CWP03a	56	3.41	3.41	.118	.004	0.88	0.80	47,189	.982	.00
CWP03b	56	2.43	2.44	.159	.006	1.20	1.21	46,006	.964	01
CWP03c	56	2.95	3.02	.137	.004	1.03	0.95	46,888	.587	07
CWP03d	56	2.73	3.01	.154	.004	1.15	0.97	55	.074	29
CWP03e	56	3.40	3.46	.111	.004	0.84	0.77	46,863	.560	08
CWP03f	56	3.25	3.21	.130	.004	0.98	0.89	46,805	.768	.04
CWP04a	58	3.21	3.13	.123	.004	0.94	0.86	47,348	.447	.10
CWP04b	58	2.58	2.59	.144	.005	1.10	1.05	47,297	.921	01
CWP04c	58	2.80	2.69	.130	.005	0.99	1.01	47,284	.409	.11
CWP05a ^k	59	37%	24%	.064	.002				.021	.28
CWP05b ^k	59	42%	31%	.066	.002				.078	.22
CWP05c ^k	59	39%	30%	.065	.002				.130	.19
CWP05d ^k	59	61%	43%	.065	.002				.007	.35
CWP05e ^k	58	40%	32%	.065	.002				.209	.16
CWP05f ^k	58	25%	31%	.057	.002				.318	14
$CWP05g^k$	57	32%	31%	.062	.002				.957	.01
CWP05h ^k	57	30%	23%	.062	.002				.219	.16
CWP05i ^k	57	56%	42%	.066	.002				.039	.27
CWP05j ^k	49	32%	27%	.062	.002				.373	.11
CWP05k ^k	56	33%	30%	.062	.002				.670	.06
CWP051 ^k	43	41%	26%	.066	.002				.011	.32
CWP06	47	1.89	2.24	.232	.008	1.59	1.54	34,945	.117	23



Endnotes

University of New Hampshire at Manchester

Endnotes

- a. Column percentages are weighted by institution-reported sex and enrollment status (and institution size for comparison groups). Percentages may not sum to 100 due to rounding. Counts are unweighted; column percentages cannot be replicated from counts. Comparison group details are in the *Selected Comparison Groups* report, linked in the Data & Reports table on the Institution Interface.
- b. All statistics are weighted by institution-reported sex and enrollment status (and institution size for comparison groups). Unless otherwise noted, statistical comparisons are two-tailed independent *t*-tests. Items with categorical response sets are left blank.
- c. These are the values used to calculate means. For the majority of items, these values match the codes in the data file and codebook.
- d. Effect size for independent t- tests uses Cohen's d; z- tests use Cohen's h.
- e. Statistics are weighted by institution-reported sex and enrollment status (and institution size for comparison groups). Categorical items are not listed.
- f. The 95% confidence interval for the population mean is equal to the sample mean plus or minus 1.96 times the standard error of the mean.
- g. A measure of the amount individual scores deviate from the mean of all the scores in the distribution.
- h. Degrees of freedom used to compute the t-tests. Values differ from Ns due to weighting and whether equal variances were assumed.
- i. Statistical comparisons are two-tailed independent *t*-tests or *z*-tests. Statistical significance represents the probability that the difference between your students' mean and that of the students in the comparison group is due to chance.
- j. Statistical comparison uses *z* test to compare the proportion who responded (depending on the item) "Done or in progress" or "Yes" with all who responded otherwise
- k. Mean represents the proportion who responded (depending on the item) "Done or in progress" or "Yes."

Key to symbols:

- **Your students' average** was significantly higher (p < .05) with an effect size at least .3 in magnitude.
- Your students' average was significantly higher (p < .05) with an effect size less than .3 in magnitude.
- ∇ Your students' average was significantly lower (p < .05) with an effect size less than .3 in magnitude.
- **Your students' average** was significantly lower (p < .05) with an effect size at least .3 in magnitude.

Note: It is important to interpret the direction of differences relative to item wording and your institutional context.